Disciplines (Habits) of Financially Thriving Churches





Resources

This slide deck is an overview of the workshop **Disciplines of Financially Thriving Church** which was only available to in person participants. To get the full library of resources shared in the workshop, including a detailed summary of best practices for each of the disciplines, **follow the link below**. Other resources include:

- Disciplines of Financially Thriving Churches (full presentation)
- eBook Every Number Tells a Story
- Church Ministry Funding Guide
- Scrape Your Boring Annual Campaign
- How to Know You Are Ready for a Capital Campaign


Download Your Resources Now







Joe Park CEO



Dr. Tom Norwood Senior Vice President



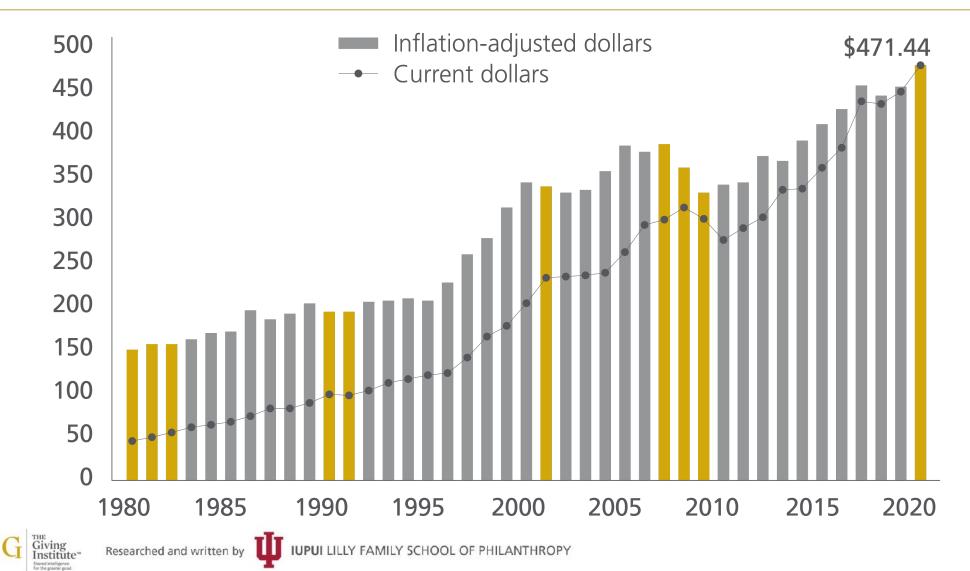


Total giving, 1980-2020

(in billions of dollars)

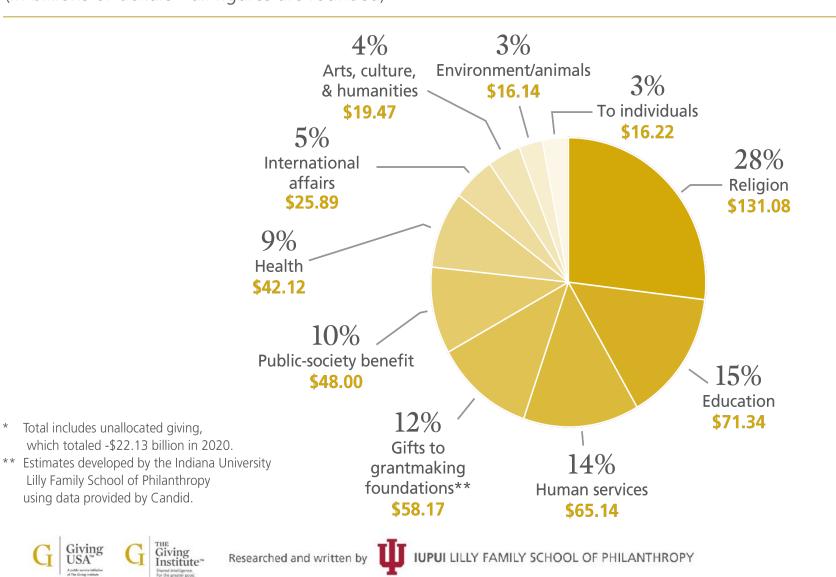
Giving USA[™]

A public service initia of The Giving Institut





2020 contributions: \$471.44 billion by type of recipient organization* (in billions of dollars - all figures are rounded)



*



Changes in giving by type of recipient organization: 2018-2019 and 2019-2020, 2018-2020 cumulative (in inflation-adjusted dollars, 2020 = \$100)

	-	
-0.2%	1.7%	1.5%
Education	7.7% 9.1%	17.5%
Human Services	8.4% 1.9%	10.4%
Foundations	0.8%	14.1%
Public-society benefit	6.0%	^{14.3%} 21.2%
Health -4.2%	4.3%	0.0%
International affairs -2.8%	7.8 %	4.8%
Arts, culture, & humanities -8.6%	9.3%	-0.1%
Environment/animals	10.3% 7.6%	18.7%
ars. Percentage c	hange from previous year	

2018-2020 cumulative*

*The two-year change is calculated separately and is not the sum of the changes in the two year

2019-2020

2018-2019

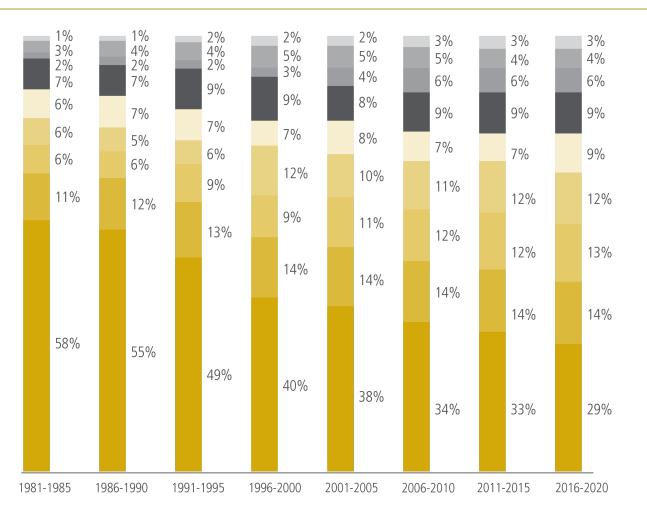
Researched and written by 🔟

IUPUI LILLY FAMILY SCHOOL OF PHILANTHROPY



Giving by type of recipient: percentage of the total in five-year spans, 1981-2020 (does not include "unallocated")

- Environment & animals
- Arts, culture, & humanities
- International affairs
- Health
- Public-society benefit
- Foundations
- Human services
- Education
- Religion

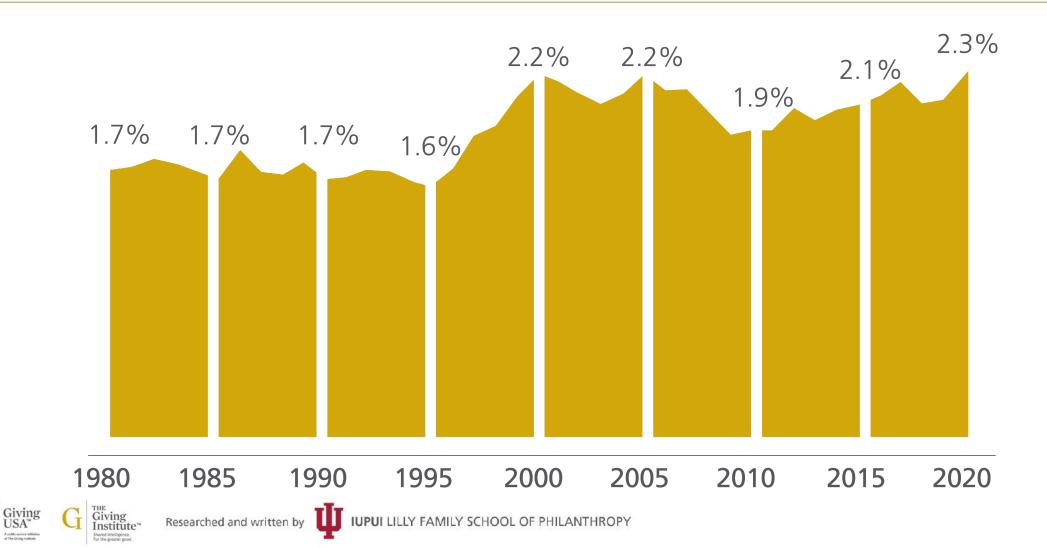




IUPUI LILLY FAMILY SCHOOL OF PHILANTHROPY

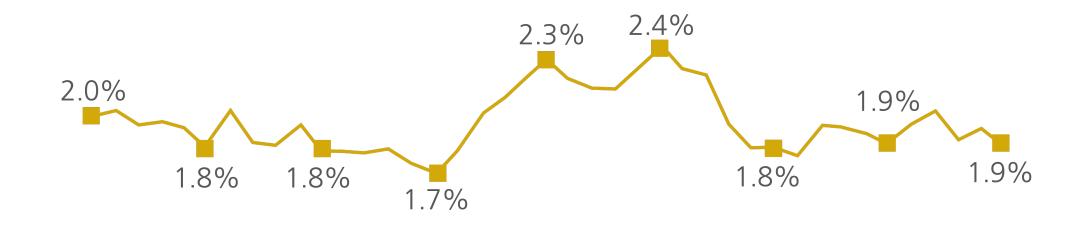


Total giving as a percentage of gross domestic product (GDP), 1980-2020 (in current dollars)





Individual giving as a share of disposable income, 1980-2020 (in current dollars)



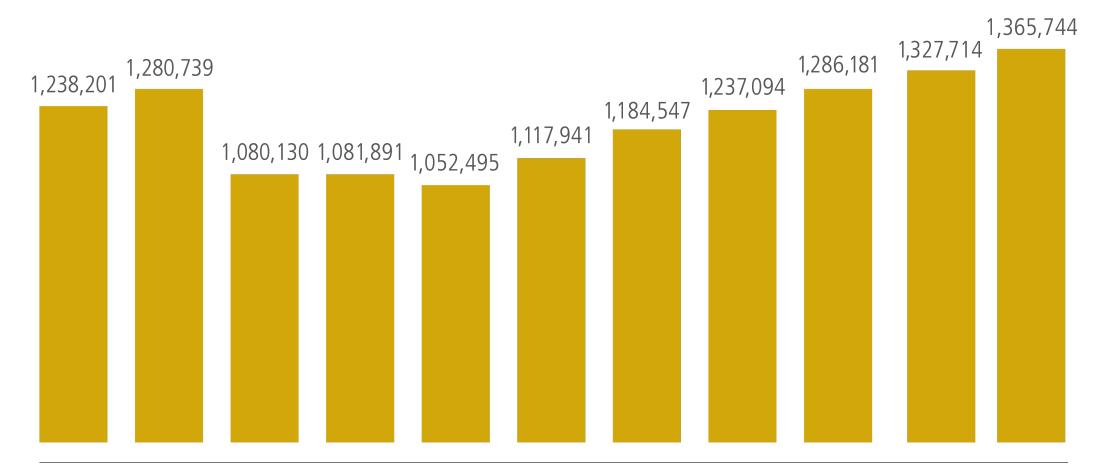




Giving USA[™]



The number of 501(c)(3) organizations, 2009-2019





^{THE} Giving Institute™

Shared intelligence. For the greater good.

Changes in Percentages Making Charitable Donations by Household Income, 2017 vs. 2020

	2017	2020	Change
_	%	%	pct. pts.
\$100,000 or more	92	87	-5
\$40,000 to \$99,999	90	78	-12
Less than \$40,000	73	56	-17

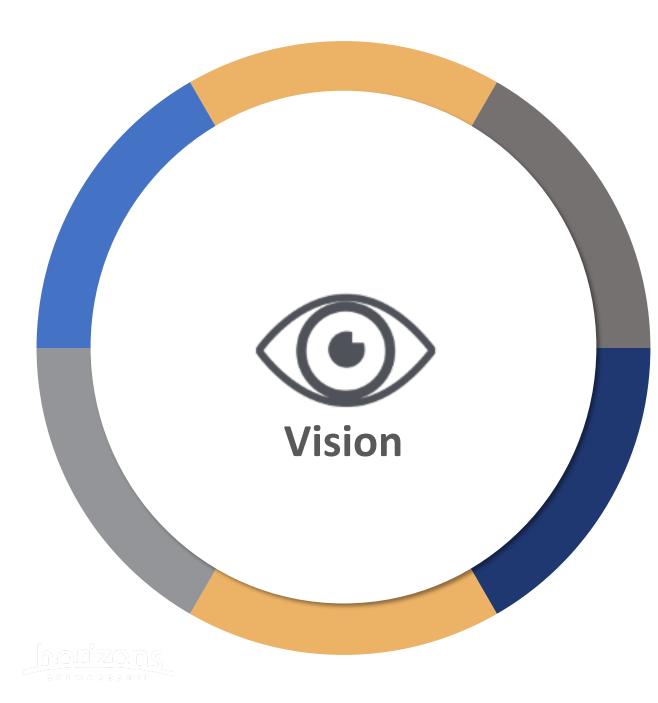
More Plan to Increase than Decrease Monetary Donations to Charity

Over the next 12 months, do you think you will - - [ROTATED: Increase the amount of money you give to charity, keep the amount about the same (or) decrease the amount of money you gave to charity]?

	Increase	Keep the same	Decrease
	%	%	%
U.S. adults	25	66	7
Annual household income			
\$100,000 or more	40	57	3
\$40,000 to \$99,999	23	72	5
Less than \$40,000	17	66	13
Education			
Postgraduate	43	54	3
College graduate only	25	70	5
Some college	23	69	8
High school or less	21	69	8
			GALLUP, APRIL 14-28,

Disciplines of Financially Thriving Churches





Foundation

Mission: Why we exist Core Beliefs: What we believe Discipleship: Who we are becoming

Preferred FutureVision: Where we are goingGoals: What is the destinationStrategies: How do we get there

Keep It Spiritual

"Never talk about people's money apart from their discipleship!

Never talk about the church's money apart from its mission!"

Tell Your Ministry Story

Telling stories is at the heart of our faith.

Jesus told stories.

People remember and connect with stories.



Build Giver/Investor Relationships

Discipleship takes place in the context of relationships!

Resources follow relationships!





"The church doesn't have a giving problem; it has an asking problem!"

"It's amazing what you don't get when you don't ask..."

Measure Effectiveness

Behind every number is a story.



Build Trust and Accountability Los Angeles Nun to Plead Guilty to \$835,000 Theft

Church Secretary Embezzled Over Half a Million Dollars to Pay for Wedding

Church Treasurer, 79 Accused of Embezzling Money from North Carolina Church

A Church's Response When a Trusted Minister Embezzled Funds



Giving365 - www.giving365.com

giving 365

Webinars eBooks Books Videos Podcasts Articles Blogs Horizons





